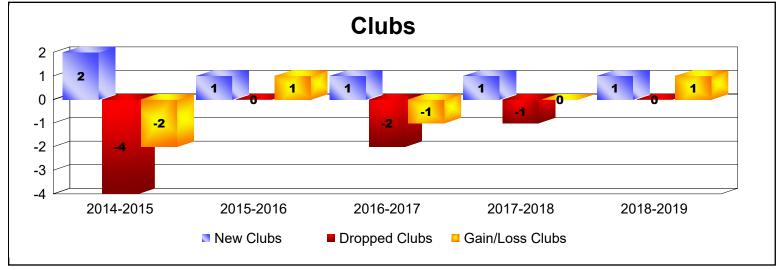
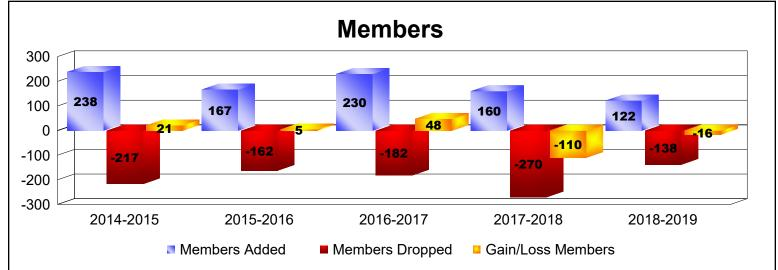
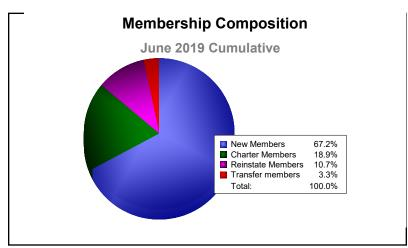
District 310 A2

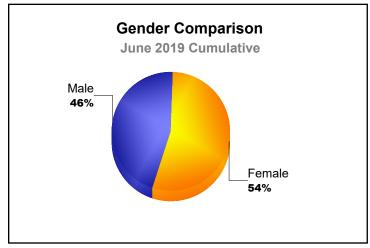
As of June 2019 Cumulative

Year	New Clubs	Dropped Clubs	Gain/ Loss Clubs	New Members	Charter Members	Reinstate Members	Transfer Members	Total Member Added	Total Members Dropped	Gain/ Loss Members
2014-2015	2	-4	-2	159	60	19	0	238	-217	21
2015-2016	1	0	1	123	23	10	11	167	-162	5
2016-2017	1	-2	-1	196	23	8	3	230	-182	48
2017-2018	1	-1	0	114	26	17	3	160	-270	-110
2018-2019	1	0	1	82	23	13	4	122	-138	-16
Average	1	-1	0	135	31	13	4	183	-194	-10









MBR0065 Page 1 of 1 10/23/2019 1:29:27PM